# Study and Analysis of Scientific Scopes and Issues towards Developing an Efficient LECIM

Shah Murtaza Rashid Al Masud Faculty of Computer Science and Information Systems Najran University Najran, Saudi Arabia

#### ABSTRACT

In the field of communication technology the wireless networking system is rapidly escalating. Due to the usefulness and huge applications of this modern technology it is very important to make the system more effective to the users. In the functional point of view the effectiveness requiring certain criteria including lower energy consumption, security, reliability and lower cost. The recent development of low energy critical infrastructure monitoring (LECIM) [under IEEE P802.15 WPAN's task group TG4k] has vast applications including various monitoring and tracking systems. To accomplish the major quality issues and come up into a common and reachable goal LECIM requires more research and enormous concentration. At this moment a vast research scope is open for researchers. In this research paper the authors studied and analyzed the issues, scopes, usefulness, characteristics, requirements, topology, several comparative studies, existing MAC protocols for LECIM and wireless networks, and exiting LECIM applications for further development and improvement of LECIM networks, infrastructures, and applications. This paper will be very helpful for academicians, researchers, and industries towards constructing an efficient and effective LECIM.

#### **General Terms**

Wireless Networks, LECIM

#### **Keywords**

LECIM, WPAN, IEEE, MAC, Network, Applications

#### **1. INTRODUCTION**

In current research epoch critical infrastructure monitoring is one of the foremost and interested domains for researchers, and academicians. Towards effective and better functioning of a society as well as the economy of a society it's important to define and describe some assets and infrastructures those are essential and it can be expressed by using the term critical infrastructure [1]. This is very important to ensure monitoring in order to ensure the preventive maintenance, safety, and reliability. It helps to reduce the overall cost, but at the same time it improves operations, efficiency and increases reliability, reduces outage, speeds up the restoration service and increases safety through the prevention of catastrophic failures, environmental damage, and hazardous leaks [2]. The aforesaid features necessitate enormously low energy usage to maximize the deployment lifetime which are considered as LECIM network. Long lifetime for battery, low energy or energy efficiency, scalability, consistency or reliability,

accessibility or availability, robustness or strength, maintainability, and safety or security is the main provisions for such a network [3]. The challenging environment including cities, rural areas, forests, mountains, and below/ underground locations are the required low energy based territory where power mains and the network infrastructures are not readily available. All the endpoints in this network are extremely disseminated and the distance between coordinator and these endpoints may vary up to 20 kilometers and also need to operate for long durations without human interactions. Towards concentrating on LECIM that should support simple and low cost communication environment with consistent or reliable data transfer capabilities, long life battery and power management of the radio the IEEE Task Group 4k is created which is the member of the family IEEE 802.15. LECIM is one of the very recent and new eras in modern information and communication technologies having unique features that require a huge research. In this research paper the authors are studied and analyzed most of the important issues necessitate for further advancement of its architecture, network infrastructure, management along with low energy, high battery life and low cost operations.

The rest of the paper is structured as follows. In Section 2 usefulness of monitoring applications are explicated. In Section 3 areas of LECIM applications are mentioned. In Section 4, we discussed existing wireless network architecture and LECIM Network. In Section 5, LECIM network and applications requirements are defined. In Section 6, LECIM network model and topology are presented. In Section 7, Operating frequency bands for LECIM are defined. In Section 8, we explained existing MAC protocol for LECIM network. In Section 9, we discussed existing LECIM applications. Finally, we conclude and discuss future work in Section 10.

# 2. USEFULNESS OF MONITORING APPLICATIONS

It is very important to ensure proper management and monitoring systems for various critical infrastructure applications which ultimately enhances operational efficiency. The basic needs for monitoring and management [2] are illustrated in Table 1.

Table 1: Usefulness of LECIM

Main Issues	Explanation
Preventive maintenance	Repairs can be scheduled, costs are reduced
Safety	Prevention of catastrophic failures, environmental damage, hazardous leaks/spills
Reliability	Reduces outage and speeds restoration of service
Cost reduction	Cost reduction can be achieved through improved operations and efficiency

# 3. AREAS OF LECIM APPLICATIONS

Outdoor environment is primarily selected for LECIM applications as presented in Figure 1. The main areas of applications [4] are depicted in Table 2. All these applications are further specifically categorized into four main groups [5] as presented in Table 3. These four categories of LECIM applications are: infrastructure monitoring, transportation and asset tracking, security and life safety, and periodic traffic monitoring.

Table 2: LECIM: Main areas of applications

Main Areas	LECIM Applications
Area 1	Electricity generation, transmission and distribution
Area 2	Gas production, transport and distribution
Area 3	Oil and oil products production, transport and distribution
Area 4	Telecommunication
Area 5	3.1.1 Water supply (drinking water, waste water/sewage, stemming of surface water (e.g. dikes and sluices))
Area 6	Agriculture, food production and distribution
Area 7	3.1.2 Heating (e.g. natural gas, fuel oil, district heating)
Area 8	3.1.3 Public health (hospitals, ambulances) 3.1.4
Area 9	3.1.5 Transportation systems (fuel supply, railway network, airports, harbours, inland shipping)
Area 10	3.1.6 Financial services (banking, clearing)

Area 11	3.1.7 Security services (police, military)
Area 12	3.1.8 Environmental monitoring (emissions, chemicals)

### 4. EXISTING WIRELESS NETWORK ARCHITECTURE AND LECIM NETWORK

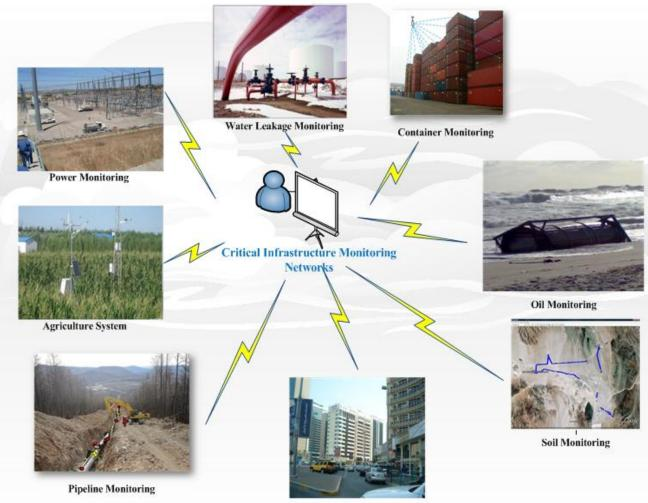
Existing architecture based on wireless communication network can't support the LECIM applications because LECIM architecture requires low energy, long life battery, low data rate and low cost communication infrastructure. The Table 4 shows the differences between existing architecture of several wireless technologies and LECIM requirements towards critical infrastructure monitoring. IEEE 802 standard for wireless technology consists of some working groups which support various wireless applications namely IEEE 802.11 WLAN, IEEE 802.15 WPAN or more specifically 15.1 Bluetooth, 15.3 Multimedia, 15.4e, 15.4f RFID, 15.4k LECIM, 15.6 BAN, 15.7 Visible light communication, IEEE 802.16 WMAN, IEEE 802.20 MBWA, IEEE 802.22 WRAN. The Table 5 shows the main characteristics of these existing technologies and their limitations towards fulfill the essential LECIM that is 15.4k requirements. The operating space of various WLAN and WPAN shows the increasing and decreasing rate of these networks' complexity, power consumption rate, and data flow rate as depicted in Figure 2 [6].

## 5. LECIM NETWORK AND APPLICATIONS REQUIREMENTS

Requirements of LECIM are based on LECIM network that is infrastructures and LECIM applications. Low energy, long lifetime, scalability, reliability, availability, robustness, maintainability, and security are network based requirements, where large path loss, minimal infrastructure requirements, and multi-year battery life are applications based requirements. The overall LECIM requirements are illustrated in Table 6 [7] [8] [9]. And design requirements on LECIM MAC are illustrated in Table 7 [10].

Table 4: Existing architecture vs. LECIM

Existing Architecture	Main Features
Satellite link	High power, High cost, Subscriber fees
Cellular	High power, Coverage, Subscriber fees
Wireless SCADA	High unit, and installation costs, Limited capacity, High power, Proprietary
LECIM	Low power, Low cost, Long life battery, Low data rate, Long distance territory.



**Building Alert** 

Figure 1: LECIM	I applications	monitoring networks

Infrastructure Monitoring	Transportation and Asset tracking	Security and Life Safety	Periodic traffic monitoring
<ul> <li>Urban WSN</li> <li>Water leak detection</li> <li>Sewer monitoring</li> <li>Structural integrity monitoring</li> <li>Building monitoring</li> <li>Streetlight control systems</li> <li>Soil monitoring</li> <li>Oil and gas pipeline monitoring</li> <li>Agriculture monitoring</li> <li>Electric substation monitoring</li> <li>Location tracking</li> <li>Wastewater monitoring</li> <li>Machine/Server room monitoring</li> <li>First Responder monitoring</li> <li>border surveillance</li> <li>Car parking management</li> </ul>	<ul> <li>Bridge monitoring</li> <li>Public transport tracking</li> <li>Cargo container monitoring</li> <li>Railroad condition monitoring</li> <li>Traffic congestion monitoring</li> <li>Railroad condition monitoring</li> </ul>	<ul> <li>Personal tracking</li> <li>Gas/hazardous material detection</li> <li>Perimeter security</li> <li>Fault Circuit Indicators</li> <li>Border surveillance</li> <li>Medical alert for at-risk populations</li> <li>First responder tracking</li> </ul>	<ul> <li>Gas meter</li> <li>Water meter</li> <li>Electric meter</li> <li>Net metering</li> <li>Transformer load monitoring</li> </ul>

IEEE 802 Standards		andards	Characteristics
802.11 WLAN Wi-Fi Networks			Applicable for computing and smart phone. High data rate, high duty cycle, and high performance in areas such as QOS and roaming. High power, not suitable for multi-year battery life. Local area coverage.
15.1 Bluetooth		15.1 Bluetooth	Short range. Low capacity, cannot support thousands of endpoints due to low capacity. Focused on apps of multimedia and regular recharging
		15.3 Multimedia	High rate (multimedia). High data rate applications
		15.4e	It supports low data rate applications. It supports mainly TDMA approach which cannot work well for LECIM networks due to large number of endpoints.
802.15 WPAN	802.15 WPAN 15.4	15.4f RFID	Main focus is for very low cost with no mechanisms to enhance range.
	15.4k LECIM	Main focus is low rate, low energy critical infrastructure monitoring. It must support low cost, long life battery, long distance territory (between coordinator and large number of endpoints)	
	15.6 BAN		Short range. Wireless communication in the vicinity of, or inside, a human body
	15.7 Visible Light Communications		Short range optical wireless communication using visible light
	802.16 WMAN		Supports broadband- high data rate wireless access for metropolitan area network
802.20 MBWA		BWA	Mobile broadband that high data rate wireless access
802.22 WRAN		RAN	Wireless Regional Area Network designed for broadband that is high data rate. High architectural complexity. High cost. Infrastructure intensive. High power. Cell phone battery life, supports .16m. Medium capacity (users).

Table 5: Main char	acteristics of IEEE 802	2 Standards and 15.4k LECIM	
Lable of Hildhi chui	acteriories of HELL OV		

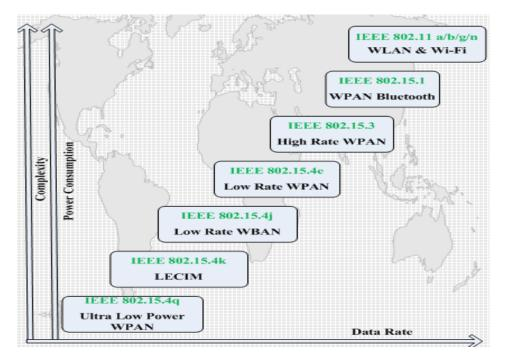


Figure 2: The operating space of various WLAN and WPAN

#### **Table 6: LECIM requirements**

Serial Number	Description
LR1*	Simultaneous operation for at least 8 co-located orthogonal networks
LR2	Application data rate vary from 1 to 40 kbps
LR3	Propagation path loss of at least 120 dB
LR4	Communication between main-powered coordinator and large number of endpoints, >1000 endpoints per mains powered infrastructure
LR5	Asymmetric application data flow
LR6	Ultra-low maintenance traffic
LR7	Low power consumption, end point need to periodically go to sleep to conserve energy
LR8	High channel access efficiency is required
LR9	Primarily outdoor environment with minimal network infrastructure
LR10	Long deployment life with/ without human contact (long lived infra more than 10 years life like network carrier's infra, ease maintained monitoring network, high degree of freedom to start the monitoring/maintenance business)
LR11	Need low energy operation necessary for multi- year battery life (>20 year)
LR12	Tolerant to data latency
LR13	Small, infrequent messages
LR14	Network devices: Coordinator (Collector) typically mains powered (rarely available). End point devices are typically battery powered (Battery operation (up to 20 years), low energy consumption, Low duty cycle). No mobility of end devices but portability for coordinator.
LR15	Low node density( long range)
LR16	Mobility (Asset tracking, Dynamic fail-over)
LR17	Worldwide use(Operates in all regulatory domains, Low transmit power compliant with international regulations)
LR18	Low cost(Low operational cost: unlicensed, lightly licensed spectrum, Low infrastructure, maintenance, and system cost, Ease of deployment)
LR19	Must be compatible with existing MAC
LR20	PHY packet size for LECIM: Typical packet duration "real world" ranges from < 1ms to ~16ms
LR21	Aim to collect the scheduled and event data
LR22	Aim to minimize the network maintenance traffic and endpoint active durations
LR23	Aim to collect real time and non-real time data
* = LECIM Re	equirements

#### **Table 7: LECIM MAC Requirements**

Serial Number	Description
LMR1*	Guaranteed link access on low duty cycle with
	low energy (management frame from
	coordinator for optimized configuration and
	ease maintenance, link power management)
LMR2	Support to fair access between near and far
	nodes
LMR3	Minimize contention on a link (distribute
	access loads on slotted link, three grades of
	link access)
LMR4	Time-stamping (global time synchronization,
	adjust clock drift with light overhead)
LMR5	Support to ease installation
LMR6	Support to ease maintenance
LMR7	Support to make network structure simple
LMR8	Optimized to network configuration
* = LECIM MAC Requirements	

# 6. LECIM NETWORK MODEL AND TOPOLOGY

The purpose of TG4k group is to facilitate single point to multi-thousands of point's communication for critical infrastructure monitoring. The main components of LECIM network are coordinator or collector, devices or end points, and repeater. Coordinator is generally mains powered, and endpoints are battery powered. Endpoints require mobility and supports portability for coordinator. They can communicate between each other [11]. Topology used in LECIM is star topology that supports one to multipoint communication as shown in the Figure 3. LECIM network consists of only one coordinator that supports many devices. Topology of LECIM network may vary and it could be as near node, far node, linear, group, distributed, and range [10].

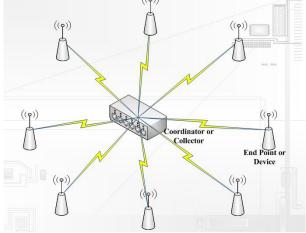


Figure 3: LECIM Topology

International Journal of Computer Applications (0975 - 8887)

## 7. OPERATING FREQUENCY BANDS FOR LECIM

Like IEEE 802.15.4, we propose three applicable frequency bands, and 27 channels with different bandwidth for LECIM networks. 16 channels are in 2.4 GHz band, 10 channels are in 915MHz band and 1 channel is in the 868MHz frequency band for certain applications.

# 8. EXISTING MAC PROTOCOLS FOR LECIM NETWORK

The existing wireless technology can't gratify all the requirements of low energy based critical infrastructure monitoring applications. Towards developing a standard communication standard for LECIM applications IEEE task group 4K has been formed under full supervision of IEEE 802.15 working group. Some important issues related to developing efficient LECIM applications can be summarized like, protection of the sensed data, accessing the shared medium in LECIM network; endpoints sleep time; proper coordination between coordinator and endpoints basically the way of knowing how the endpoints will know that the coordinator wants to send them the data is a challenging job where battery power must work for several years; lack of energy conservation mechanism, where most of the existing MAC protocols that support wireless sensor networks can't support this important issue; determining the status of the channel, in LECIM this is very important because most of the nodes in LECIM system are situated in long distance and the distance among the nodes are also long, the large number of endpoints are also a crucial factor. In order to solve this problem the existing contention-based and scheduled-based MAC protocols are not the appropriate solution, it needs to give more attention to solve the above mentioned problems. After forming the IEEE TG4k for LECIM applications solutions many researchers have denoted, designed, and proposed some MAC protocol for IEEE 802.15.4k standard. In this research paper the authors studied and analyzed the major criteria, advantages, and disadvantages of existing wireless sensor network (WSN) based MAC protocols along with new MAC proposals for LECIM network infrastructures and applications those are represented in Table 8.

# Table 8: Study and analysis of new and existing MAC protocols for LECIM solutions

Protocols towards	Criteria, Advantages, and
	, 8,
LECIM Solutions	Disadvantages
WSNIRI [8]	Proposed a low energy MAC.
	Helps to Improve wakeup
	mechanism because it maintains
	and keeps the lowest end point
	active duration supply for unicast
	data model.
Flexible MAC [12]	Minimized network maintenance
	message. Increasing the response
	speed for alarming requirement of
	4K network because it support
	shorter super-frame. Dynamic
	time slot allocation scheme is used
	4k MAC flexible and efficient to
	packet fragmentation and burst
	packets.
Energy Efficient	Channel access description, and
MAC [13]	packet structure definition
	techniques are proposed.
Security based on	Ideas that ensure the protection of
sensor networks [14]	critical infrastructure in WSN.

Roles for LECIM	The authors provide an overview
protection [15]	of the main challenges and open
	research issues on critical
	information infrastructure security
Data survivability	Recognized and identified the
model [16]	precise security requirements. The
	symmetric keys and lightweight
	key distribution techniques are
	used for monitoring and could be
	benefited for applications like
	perimeter surveillance and
	pipeline monitoring.
Ultra-lightweight key	Proposed model helps to
[17]	maximize the amount of
	monitoring-related data from
	disaster after surviving. Set up
	techniques for proper distribution
	of sensors in LECIM applications.
	Suitable for oil monitoring.
Improving medium	Proposed a model to improve
reliability [3]	apparent reliability of the medium.
	Shown a technique to acclimatize
	LECIM PHYs to operate with
	existing MAC.
4e TSCH [18]	IEEE 802.15.4e time slotted
	channel hopping (TSCH) resource
	management scheme is proposed
	for LECIM MAC. Techniques to
	minimizing the negative effects of
	multipath fading and interference
	are discussed
MAC for wide area	Projected and proposed contention
monitoring [19]	free low-energy link access for
	LECIM by distributing the access
	load on a slotted link.
Flexible MAC [20]	A flexible MAC proposal for
	TG4k networks is presented. A
	super frame structure is discussed
	and time slot allocation-based
	MAC is presented.
Energy Efficient	A batch transmission MAC which
Energy Efficient MAC [21]	is based on IEEE 802.15.4e target
0.	is based on IEEE 802.15.4e target group is proposed. A basic
0.	is based on IEEE 802.15.4e target group is proposed. A basic coordinated sleeping (CSL)
0.	is based on IEEE 802.15.4e target group is proposed. A basic coordinated sleeping (CSL) operation system is also projected
MAC [21]	is based on IEEE 802.15.4e target group is proposed. A basic coordinated sleeping (CSL) operation system is also projected and proposed.
0.	is based on IEEE 802.15.4e target group is proposed. A basic coordinated sleeping (CSL) operation system is also projected and proposed. The proposed protocol is used to
MAC [21]	is based on IEEE 802.15.4e target group is proposed. A basic coordinated sleeping (CSL) operation system is also projected and proposed. The proposed protocol is used to abridge or shorten the active
MAC [21]	is based on IEEE 802.15.4e target group is proposed. A basic coordinated sleeping (CSL) operation system is also projected and proposed. The proposed protocol is used to abridge or shorten the active period if the channel is idle for a
MAC [21]	is based on IEEE 802.15.4e target group is proposed. A basic coordinated sleeping (CSL) operation system is also projected and proposed. The proposed protocol is used to abridge or shorten the active period if the channel is idle for a short time. In the case of data and
MAC [21]	is based on IEEE 802.15.4e target group is proposed. A basic coordinated sleeping (CSL) operation system is also projected and proposed. The proposed protocol is used to abridge or shorten the active period if the channel is idle for a short time. In the case of data and information, the node remains
MAC [21]	is based on IEEE 802.15.4e target group is proposed. A basic coordinated sleeping (CSL) operation system is also projected and proposed. The proposed protocol is used to abridge or shorten the active period if the channel is idle for a short time. In the case of data and information, the node remains active till data reception or until
MAC [21] T-MAC [22]	is based on IEEE 802.15.4e target group is proposed. A basic coordinated sleeping (CSL) operation system is also projected and proposed. The proposed protocol is used to abridge or shorten the active period if the channel is idle for a short time. In the case of data and information, the node remains active till data reception or until the active period ends.
MAC [21]	is based on IEEE 802.15.4e target group is proposed. A basic coordinated sleeping (CSL) operation system is also projected and proposed. The proposed protocol is used to abridge or shorten the active period if the channel is idle for a short time. In the case of data and information, the node remains active till data reception or until the active period ends. The proposed protocol operated
MAC [21] T-MAC [22]	is based on IEEE 802.15.4e target group is proposed. A basic coordinated sleeping (CSL) operation system is also projected and proposed. The proposed protocol is used to abridge or shorten the active period if the channel is idle for a short time. In the case of data and information, the node remains active till data reception or until the active period ends. The proposed protocol operated and utilized low power listening
MAC [21] T-MAC [22]	is based on IEEE 802.15.4e target group is proposed. A basic coordinated sleeping (CSL) operation system is also projected and proposed. The proposed protocol is used to abridge or shorten the active period if the channel is idle for a short time. In the case of data and information, the node remains active till data reception or until the active period ends. The proposed protocol operated and utilized low power listening (LPL) and an comprehensive
MAC [21] T-MAC [22]	is based on IEEE 802.15.4e target group is proposed. A basic coordinated sleeping (CSL) operation system is also projected and proposed. The proposed protocol is used to abridge or shorten the active period if the channel is idle for a short time. In the case of data and information, the node remains active till data reception or until the active period ends. The proposed protocol operated and utilized low power listening (LPL) and an comprehensive preamble to achieve low power
MAC [21] T-MAC [22] B-MAC [23]	is based on IEEE 802.15.4e target group is proposed. A basic coordinated sleeping (CSL) operation system is also projected and proposed. The proposed protocol is used to abridge or shorten the active period if the channel is idle for a short time. In the case of data and information, the node remains active till data reception or until the active period ends. The proposed protocol operated and utilized low power listening (LPL) and an comprehensive preamble to achieve low power communication.
MAC [21] T-MAC [22]	is based on IEEE 802.15.4e target group is proposed. A basic coordinated sleeping (CSL) operation system is also projected and proposed. The proposed protocol is used to abridge or shorten the active period if the channel is idle for a short time. In the case of data and information, the node remains active till data reception or until the active period ends. The proposed protocol operated and utilized low power listening (LPL) and an comprehensive preamble to achieve low power communication. A diminutive or short preamble
MAC [21] T-MAC [22] B-MAC [23]	is based on IEEE 802.15.4e target group is proposed. A basic coordinated sleeping (CSL) operation system is also projected and proposed. The proposed protocol is used to abridge or shorten the active period if the channel is idle for a short time. In the case of data and information, the node remains active till data reception or until the active period ends. The proposed protocol operated and utilized low power listening (LPL) and an comprehensive preamble to achieve low power communication. A diminutive or short preamble MAC protocol for duty-cycled
MAC [21] T-MAC [22] B-MAC [23]	is based on IEEE 802.15.4e target group is proposed. A basic coordinated sleeping (CSL) operation system is also projected and proposed. The proposed protocol is used to abridge or shorten the active period if the channel is idle for a short time. In the case of data and information, the node remains active till data reception or until the active period ends. The proposed protocol operated and utilized low power listening (LPL) and an comprehensive preamble to achieve low power communication. A diminutive or short preamble MAC protocol for duty-cycled wireless sensor networks is
MAC [21] T-MAC [22] B-MAC [23] X-MAC [24]	<ul> <li>is based on IEEE 802.15.4e target group is proposed. A basic coordinated sleeping (CSL) operation system is also projected and proposed.</li> <li>The proposed protocol is used to abridge or shorten the active period if the channel is idle for a short time. In the case of data and information, the node remains active till data reception or until the active period ends.</li> <li>The proposed protocol operated and utilized low power listening (LPL) and an comprehensive preamble to achieve low power communication.</li> <li>A diminutive or short preamble MAC protocol for duty-cycled wireless sensor networks is proposed.</li> </ul>
MAC [21] T-MAC [22] B-MAC [23]	<ul> <li>is based on IEEE 802.15.4e target group is proposed. A basic coordinated sleeping (CSL) operation system is also projected and proposed.</li> <li>The proposed protocol is used to abridge or shorten the active period if the channel is idle for a short time. In the case of data and information, the node remains active till data reception or until the active period ends.</li> <li>The proposed protocol operated and utilized low power listening (LPL) and an comprehensive preamble to achieve low power communication.</li> <li>A diminutive or short preamble MAC protocol for duty-cycled wireless sensor networks is proposed.</li> <li>It's an ultralow power MAC</li> </ul>
MAC [21] T-MAC [22] B-MAC [23] X-MAC [24]	<ul> <li>is based on IEEE 802.15.4e target group is proposed. A basic coordinated sleeping (CSL) operation system is also projected and proposed.</li> <li>The proposed protocol is used to abridge or shorten the active period if the channel is idle for a short time. In the case of data and information, the node remains active till data reception or until the active period ends.</li> <li>The proposed protocol operated and utilized low power listening (LPL) and an comprehensive preamble to achieve low power communication.</li> <li>A diminutive or short preamble MAC protocol for duty-cycled wireless sensor networks is proposed.</li> <li>It's an ultralow power MAC protocol for the downlink of</li> </ul>
MAC [21] T-MAC [22] B-MAC [23] X-MAC [24]	<ul> <li>is based on IEEE 802.15.4e target group is proposed. A basic coordinated sleeping (CSL) operation system is also projected and proposed.</li> <li>The proposed protocol is used to abridge or shorten the active period if the channel is idle for a short time. In the case of data and information, the node remains active till data reception or until the active period ends.</li> <li>The proposed protocol operated and utilized low power listening (LPL) and an comprehensive preamble to achieve low power communication.</li> <li>A diminutive or short preamble MAC protocol for duty-cycled wireless sensor networks is proposed.</li> <li>It's an ultralow power MAC</li> </ul>

	1
	sampling technique in which
	endpoints sample the medium with
	a constant period at regular
	intervals.
Zigbee [26]	MAC and PHY for Low Rate
	Wireless Personal Area Networks
	(LR WPANs) are proposed.
VLPM [27]	Towards developing the MAC
	protocol for wireless body area
	networks a wakeup radio approach
	is utilized that supports very low
	power MAC features.
Radio-triggered	Used for enormously or extremely
wakeups [28]	low power sensor network
	applications. A wakeup signal
	transmission and wakeup receiver
	techniques are utilized containing
	voltage multiplier and a digital
	comparator.
Wake-up radio [29]	Low-power wake-up radio for
	wireless sensor networks is
	proposed.
Durante and	An ultralow power wakeup
Mahlknecht [30]	receiver for wireless sensor nodes
	is presented.
	The data rate and sensitivity are
	high because of the amplification
	stage, at the expense of power
	consumption.
Micro-power sensor	Technique for ultra-low power
node [31]	wake-up receivers for wireless
noue [51]	sensor networks is presented. For
	developing the protocol the radio
	frequency 'quasi-passive' wakeup
	system along with adjustable
	'thresholds' technique are
	proposed and used. It consists of
	an envelope detector and an amplifier
Ultra-low power	amplifier. ULPWR-ultra-low power wake-up
- · · · · · · · · · · · · · · · · · · ·	
wake-up receivers	receivers is proposed and
[32]	presented for wireless sensor
	networks. The protocol design
	based on high sensitivity
	amplifiers, at the rate of power
	consumption.
A novel wireless	Authors projected and proposed a
wake-up mechanism	novel wireless wake-up
[33]	mechanism for energy-efficient
	ubiquitous networks which
	replicated a solution with a bloom
	filter.
Low-cost wake up	Low-Cost wakeup radio for the
radio [34]	868MHz band sensor networks is
	proposed.
Nanopower wakeup	A nanopower (nP) wakeup radio
Nanopower wakeup radio [35]	A nanopower (nP) wakeup radio circuit for wireless body area
Nanopower wakeup radio [35]	circuit for wireless body area
	circuit for wireless body area networks is presented. It supports
	circuit for wireless body area networks is presented. It supports 470 nW (nanowatt) idle listening
	circuit for wireless body area networks is presented. It supports

ALOHA MAC [36]	A dynamic framed ALOHA MAC for LECIM was proposed. The main features are: a beacon enabled super frame is used with EAP and NAP periods (with GTS for regular traffic), researchers analyzed throughput for different frame sizes and found optimum network size and utilization factor. Proposed protocol is simple to implement and flexible in terms of network size.

#### 9. EXISTING LECIM APPLICATIONS

LECIM is the gracious and modern thought in wireless networking technology. Although it is a recent realization in technology but many proposals on the way to its proper application have already been proposed by researchers and in some cases some of the proposals are being implemented. Most of the LECIM applications including wireless environment in agriculture, container tracking, remote monitoring, soil monitoring, water leakage monitoring, distribution Grid and substation monitoring power monitoring, car parking monitoring, location tracking applications and many more found in the literatures gave emphasized over real time information collection using sensors. The network that will be used for the remote monitor must have some common characteristics including real-time control and quick actions; security; cost reduction; improve customer services; and updating real time status. Upon studied the relevant documents presented to IEEE in support of the proposed standard, the researchers in this paper found an excellent number of proposals for LECIM applications. LECIM needs a standard solution, so after analyzing the relevant documents the authors of this research paper tried to find the major requirements, challenges and limitations that is key factors behind those LECIM applications as shown in Table 9. This analytical proof will help other researchers and academicians to further study and research on this field and find new applications to help the community.

Table 9: Major LEC	IM Applications and Their Key
	Factors

LECIM	Key Factors
Applications	
Water Leakage Detection [37]	Underground logging systems that are large number of sensors those are permanently installed.
	Long Range. Long lifetime battery.
	Small data message and alarm event for leak detection
	Low installation and maintenance cost
Oil and Gas	Easy deployment Major challenge: Pipeline sabotage,
Pipeline Monitoring [37]	vandalism and security related issues. It ultimately increases operational costs, lost revenue and damage to
	corporate image. It is very important to monitor and protect pipelines for failures, damage and theft.
	Key factors:
	Safety (human / environment) Reliability (critical resources)
	Cost savings (increasing cost) Compliance (regulators)
Container	Main features:
tracking [38]	Ensure container's security Streamline supply chain
	Prevent loss
	Reduce terrorism risk Reduce cost
	Improve customer service
	Update status real-time status Monitoring communication
	technologies including satellite communication, RFID, Wi-Fi, UWB, Bluetooth, OCR, ZigBee
	Application requirements: Real time seamless monitoring including:
	Good coverage Low infrastructure cost
	Low operational cost Ability to install node inside container
	Battery life: > 2 years Includes variety of sensors in same node (temperature, vibration, door
	open/ close Access point connected to backhaul
	Includes variety of sensors in same
	node (temperature, vibration, door open/ close
	Access point connected to backhaul
Agriculture [39]	Green House: Information in Green house collected by sensors. Major information like: Temperature
	Humidity PH, CO2 and other soil factors.
	Communication networks implement the remote monitor, real-time control
L	

	and quick actions.
	Communication technology:
	GPRS/GSM/3G, Internet, WPAN, but
	WPAN and 3G is an excellent
	application Key factors related to smart
	Key factors related to smart
	agriculture:
	Super Power Consumption Networking support: Large scale
	Networking support: Large scale network to cover wide fields, Mesh or
	Super-Tree Networking for
	complicated environment, Connecting
	WPAN with Mobile Networks.
	Reliability and Cost
Remote	Application challenges: different user
monitoring:	vessels, minimum maintenance cost
Smart Buoys	Main features: Guarantee protected
[40]	and secure mooring, confirm real time
[]	monitoring, prevent loss of buoys,
	ensure payment of service, reduce cost,
	and improve customer service.
	Monitoring communication
	technologies including satellite
	communication and GSM.
	Application requirements for real time
	monitoring that supports:
	Good coverage
	Low infrastructure cost
	Low operational cost
	Ability to install node inside buoys
	Battery life: > 1 year
	Includes variety of sensors in same
	node
	Several square miles coverage with
D (	hundreds of buoys
Remote	Application challenges:
monitoring: Smart water	Bidirectional communication between
meters, Smart	system and meter
gas meters [40]	Large number of meters within urban areas
gas meters [40]	
	Large area of coverage for rural
	areas Main fratures
	Main features:
	Monthly, daily, 15-min measuring
	Measuring on demand
	Dynamic pricing
	Reduce cost
	Improve customer service
	Metering communication technologies
	including PLC (Power Line
	Communication), GSM, Euridis and ZigBaa
	ZigBee
Soil Maria	Application at -11
Soil Monitoring	Application challenges:
Soil Monitoring [41]	Sensors need to be installed in the soil
-	Sensors need to be installed in the soil once the crop is planted and removed
-	Sensors need to be installed in the soil once the crop is planted and removed at the end of the season.
-	Sensors need to be installed in the soil once the crop is planted and removed at the end of the season. The solar power and antenna need to
-	Sensors need to be installed in the soil once the crop is planted and removed at the end of the season. The solar power and antenna need to extend above the bio mass.
-	Sensors need to be installed in the soil once the crop is planted and removed at the end of the season. The solar power and antenna need to extend above the bio mass. Farmland may or may not have cellular
-	Sensors need to be installed in the soil once the crop is planted and removed at the end of the season. The solar power and antenna need to extend above the bio mass. Farmland may or may not have cellular connectivity.
-	Sensors need to be installed in the soil once the crop is planted and removed at the end of the season. The solar power and antenna need to extend above the bio mass. Farmland may or may not have cellular connectivity. Requirements:
-	Sensors need to be installed in the soil once the crop is planted and removed at the end of the season. The solar power and antenna need to extend above the bio mass. Farmland may or may not have cellular connectivity. Requirements: Ability to install node inside
-	Sensors need to be installed in the soil once the crop is planted and removed at the end of the season. The solar power and antenna need to extend above the bio mass. Farmland may or may not have cellular connectivity. Requirements: Ability to install node inside measurement probe. Same node used
-	Sensors need to be installed in the soil once the crop is planted and removed at the end of the season. The solar power and antenna need to extend above the bio mass. Farmland may or may not have cellular connectivity. Requirements: Ability to install node inside

Long range coverage

Low operational cost

Low infrastructure cost

Battery life: Several days

and acknowledgements

Areas of applications:

In the tens of thousands

Overhead and underground

Distribution Transformers.

In the hundreds of thousands

Condition based monitoring

Improve outage resolution

Voltage and current, power out

Monitoring Remote Terminal Units.

Current Indicators.

applications

mobile entity

Key features:

Kev features:

Key features:

events

Two way communication for alerting

Option to integrate location data with a

host of legacy location awareness

Option to operate entire system as a

Distribution Grid Sensor or Fault

Monitor state, possibly number of

High level of security and reliability

J 11 C	
Soldiers in training	
Security personnel at critical	
infrastructure	
Coast Guard ports, vessels, and	
personnel	
Forest fire fighting	
Community (Large & Small)	
Emergency Management	
Remote area monitoring	
Geo-Fencing and unattended	
monitoring	10. CONCLU
Main reason:	The IEEE 802.15
>90% of security and emergency	improvement to IEE
personnel are not being tracked while	to multipoint comm
on duty.	formed to address
Usefulness:	anticipated to perfo
Enhance safety – nobody gets lost.	monitoring and man
Enhance learning opportunities -	applications and net
mapping the war games.	modern research are
Improve logistics for all involved	researchers to contri

Major applications including: Soldiers in training person infrastructure Coast Guard po

network

training

communication

Satellite

monitoring

Low power consumption.

staff nearby.

including:

time

Low infrastructure cost

Find fault circuit quickly,

Long distance transmission

Prevent from stolen or damage.

Low operational cost

Major requirements:

Small data packet

Anti-Interference

participants.

Must

locations

Kev features:

way system)

disasters Location

technologies

Major application challenges:

Rough terrain, heavy foliage

Ensure secure communications

Ensure real time monitoring

awareness for supervisors Major challenges:

**Operational efficiency** Guarding critical infrastructure Responding to emergencies and natural

communication, GSM Application requirements: Real time tracking including:

Alert if soldier is not moving

Provide alert mechanism for soldier (2

Improve operational & situational

Tracking to ensure safety and security

tracking

including

no other infrastructure

infrastructure to

Remote environments with limited or

cover

require limited

Major challenges:

Real

Electronic

Equipment

Monitoring

Location

Tracking

[43]

Application

[42]

wireless internet connection.

Access point connected to wired or

Very high up-times with self recovery

in case of break downs. No technical

seamless

Good coverage – 10 miles or better

## JSION

Distribution

Substation

Monitoring [44]

and

Grid

5.4k task group is intended as an EE 802.15.4 to support and facilitate point nunication for LECIM devices. TG4k is s the LECIM. LECIM networks are form significant roles in supporting the anagement needs of critical infrastructure tworks management. It's a very recent and rena and there are a huge scopes for the ribute their skills, knowledge and interests in this field. The main issues related to this research ground are low energy consumption, low data rate, long battery life, low cost and scalability. Still there is no protocol standard for LECIM that supports all these criteria mentioned previously, so there is an enormous scope to work on it. In this paper towards designing and developing an efficient LECIM network all the major characteristics, requirements, existing LECIN networks model, topology and frequency bands; existing MAC protocol for LECIM networks, and existing LECIM applications with their potentiality, merit and demerit are studied, analyzed, and exploited. This will help the researchers for further study, and exploration towards improving LECIM as a whole.

#### **11. REFERENCES**

- [1] Critical Infrastructure\_ basic information http://en.wikipedia.org/wiki/Critical\_infrastructure
- Joaquin Silva, 'Low Energy Critical Infrastructure Monitoring', 15-10-0528-00-leci-low-energy-criticalinfrastructure-monitoring.pptx
- Benjamin Rolfe, Preliminary Fragmentation Proposal for TG4k, 15-11-0478-00-004k-fragmentation-proposal-fortg4k.pptx
- [4] David A. Howard, IEEE 802.15.LECIM Interest Group Call For Applications, doc: IEEE P802.15-15-10-0128-00-leci
- [5] https://mentor.ieee.org/802.15/dcn/10/15-10-0053-00wng0-low-energy-critical-iinfrastructure monitoring.pptx
- [6] https://mentor.ieee.org/802.15/dcn/10/15-10-0053-00wng0-low-energy-critical-iinfrastructure-monitoring.pptx
- [7] David Howard, SG Low Energy, Critical Infrastructure Monitoring (LECIM) Project Draft PAR, 15-10-0756-09leci-sglecim-par-draft.docx
- [8] Yang Yang, Xiang Wang, Heqing Huang, Jie Shen, Tao Xing, Haitao Liu, Betty Zhao 'Low Energy MAC Proposal for TG4k\_WSNIRI', 15-11-0596-00-004kwsniri-low-energy-mac-proposal-for-tg4k.ppt
- [9] Kyungsup Kwak, Jaedoo Huh, Hyung Soo Lee, M. Al Ameen, Niamat Ullah, M.S. Chowdhury, 'A Dynamic Framed Slotted ALOHA protocol for LECIM Networks', 15-11-0486-03-004k-inha-etri-tg4kproposal.pptx
- [10] Seong-Soon Joo, Jong-Arm Jun, Cheol-Sig Pyo, MAC Proposal for Low-Energy Wide Area Monitoring, 15-11-0597-00-004k-lecim-mac-proposal-for-tg4k.ppt
- [11] P. Kinney, "LECIM Call for Proposals, IEEE P802.15-11-0147-02-004k, 2011, https://mentor.ieee.org/802.15/documents
- [12] Yong Li, Ping Wang, Heng Wang, 'A Flexible MAC Proposal for TG4k Networks', 15-11-0606-01-004k-aflexible-mac-proposals-for-tg4k-networks.ppt
- [13] Hao Liu, Guolian Yao, Pingping Xu, 'Energy Efficient MAC protocol for Low Energy Critical Infrastructure Networks', 15-11-0619-00-004k-energy-effi-mac-forlecim.ppt
- [14] J. Lopez, J. A. Montenegro, and R. Roman, "Serviceoriented security architecture for CII based on sensor networks," in 2nd International Workshop on Security, Privacy and Trust in Pervasive and Ubiquitous Computing (SecPerU '06), pp. 1–6, June 2006.
- [15] R. Roman, C. Alcaraz, and J. Lopez, "The role ofWireless Sensor Networks in the area of Critical Information Infrastructure Protection," Information Security Technical Report, vol. 12, no.1, pp. 24–31, 2007.
- [16] M. Albano, S. Chessa, and R. Di Pietro, "A model with applications for data survivability in Critical Infrastructures," International Journal of Information Assurance and Security, vol. 4, pp. 629–639, 2009
- [17] K. M. Martin and M. B. Paterson, "Ultra-lightweight key pre distribution in wireless sensor networks for monitoring linear infrastructure," in 3rd IFIP WG 11.2 International Workshop on Information Security Theory and Practice (WISTP '09), vol. 5746 of Lecture Notes in Computer Science, pp. 143–152, 2009.
- [18] J. Schwoerer and N. Dejean, "Elster & France Telecom proposal, doc.: IEEE 802. 15-11-0479-01-004k," 2011, https://mentor.ieee.org/802.15/documents

- [19] S. S. Joo, J. A. Jun, and C. S. Pyo, "MAC Proposal for Low-Energy Wide Area Monitoring, doc.: IEEE 802. 15-11-0597-01-004k,"2011, https://mentor.ieee.org/802.15/documents.
- [20] Y. Li, P. Wang, and H. Wang, "A Flexible MAC Proposal for TG4k Networks, doc.: IEEE 802. 15-11-0606-01-004k,"2011, https://mentor.ieee.org/802.15/documents
- [21] H. Liu, G. Yao, and P. Xu, "Energy Efficient MAC protocol for Low Energy Critical Infrastructure Networks, doc.: IEEE 802.15-11-0619-01-004k," 2011, https://mentor.ieee.org/802.15/documents
- [22] T. Van Dam and K. Langendoen, "An adaptive energy efficient MAC protocol for wireless sensor networks," in 1st International Conference on Embedded Networked Sensor Systems (SenSys '03), pp. 171–180, Los Angeles, Calif, USA, November 2003.
- [23] J. Polastre, J. Hill, and D. Culler, "Versatile low power media access for wireless sensor networks," in 2nd International Conference on Embedded Networked Sensor Systems (SenSys '04), pp. 95–107, NewYork, NY, USA, November 2004.
- [24] M. Buettner, G. V. Yee, E. Anderson, and R. Han, "X-MAC: a short preamble MAC protocol for duty-cycled wireless sensor networks," in 4th International Conference on Embedded Networked Sensor Systems (SenSys '06), pp. 307–320, New York, NY, USA, November 2006.
- [25] A. El-Hoiydi and J. D. Decotignie, "WiseMAC: an ultra low power MAC protocol for the downlink of infrastructure Wireless Sensor networks," in 9th International Symposium on Computers and Communications (ISCC '04), pp. 244–251, July 2004.
- [26] IEEE, "Wireless Medium Access Control (MAC) and Physical Layer (PHY) specifications for Low Rate Wireless Personal Area Networks (LR-WPANS)," IEEE 802.15.4-2003, 2003
- [27] N. Ullah, P. Khan, and K. S. Kwak, "A very low power MAC (VLPM) protocol for wireless body area networks," Sensors, vol. 11, no. 4, pp. 3717–3737, 2011
- [28] J. Ansari, D. Pankin, and P. M"ah"onen, "Radio-triggered wakeups with addressing capabilities for extremely low power sensor network applications," International Journal of Wireless Information Networks, vol. 16, no. 3, pp. 118–130, 2009.
- [29] P. Le-Huy and S. Roy, "Low-power wake-up radio for wireless sensor networks," Mobile Networks and Applications, vol. 15, no. 2, pp. 226–236, 2010
- [30] M. S. Durante and S.Mahlknecht, "An ultra low power wakeup receiver for wireless sensor nodes," in 3rd International Conference on Sensor Technologies and Applications (SENSORCOMM '09), pp. 167–170, June 2009.
- [31] M.Malinowski, M.Moskwa, M. Feldmeier, M. Laibowitz, and J. A. Paradiso, "CargoNet: a low-cost micro-power sensor node exploiting quasi-passive wakeup for adaptive asynchronous monitoring of exceptional events," in 5th ACM Conference on Embedded Networked Sensor Systems (SenSys '07), pp. 145–159, November 2007.
- [32] N. Pletcher and J. M. Rabaey, "Ultra-low power wake-up receivers for wireless sensor networks," Tech. Rep. UCB/EECS-2008-59, EECS Dept, Univ. of California, Berkeley, Calif, USA, May 2008.
- [33] T. Takiguchi, S. Saruwatari, T. Morito, S. Ishida, M. Minami, and H. Morikawa, "A novel wireless wake-up

mechanism for energy-efficient ubiquitous networks," in IEEE International Conference on Communications Workshops (ICC '09), June 2009.

- [34] B. V. der Doorn, W. Kavelaars, and K. Langendoen, "A prototype Low-Cost wake up radio for the 868MHz band," International Journal of Sensor Networks, vol. 5, no. 1, pp. 22–32, 2009
- [35] S. Marinkovic and E. Popovici, "Nano-power Wake-Up Radio circuit for wireless body area networks," in IEEE Radio and Wireless Symposium (RWS '11), pp. 398– 401, January 2011
- [36] Kyungsup Kwak, Jaedoo Huh, Hyung Soo Lee, M. Al Ameen, Niamat Ullah, M.S. Chowdhury, 'A Dynamic Framed Slotted ALOHA protocol for LECIM Networks', 15-11-0486-03-004k-inha-etri-tg4k-proposal.pptx
- [37] Johan Becker, Mike Calcagno, David Howard, 'Low Energy Critical Infrastructure Monitoring', 15-10-0053-00-wng0-low-energy-critical-iinfrastructuremonitoring.pptx
- [38] Roberto Aiello, 'Container Monitoring Application', 15-10-0186-00-leci-container-tracking-application.pptx

- [39] Liang Zhang, Bo Hu, Z.F. Zhao, Tao Xing, Haitao Liu, Betty Zhao, 'Super-low Energy Consumption WPAN Application Case: Wireless Environment Monitor in Smart Agriculture', 15-10-0291-00-leci-super-lowenergy-consumption-wpan-application-case-wirelessenvironment-monitor-in-smart-agricultur.ppt
- [40] Nikica Mikulandra, 'Remote Monitoring Applications', 15-10-0297-01-leci-remote-monitoring-applications.pptx
- [41] Peter Ellegaard, 'Soil Monitoring Application', 15-10-0299-00-leci-soil-monitoring-application.ppt
- [42] JF Luo, Y Yang, Y X Fu, J Shen, X Wang, X Tao, Haituo Liu, L Li, 'Low Energy Critical Infrastructure Monitoring Application in China', 15-10-0307-00-lecilow-energy-critical-infrastructure-monitoringapplication-in-china.pptx
- [43] Stephen Gamache, 'Location Tracking Applications', 15-10-0519-00-leci-location-tracking-application.pptx
- [44] Mike Calcagno, 'Use Case: Distribution Grid and Substation Monitoring', 15-10-0529-00-leci-use-casedistribution-grid-and-substation-monitoring.pptx